

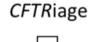
BACKGROUND/OBJECTIVES

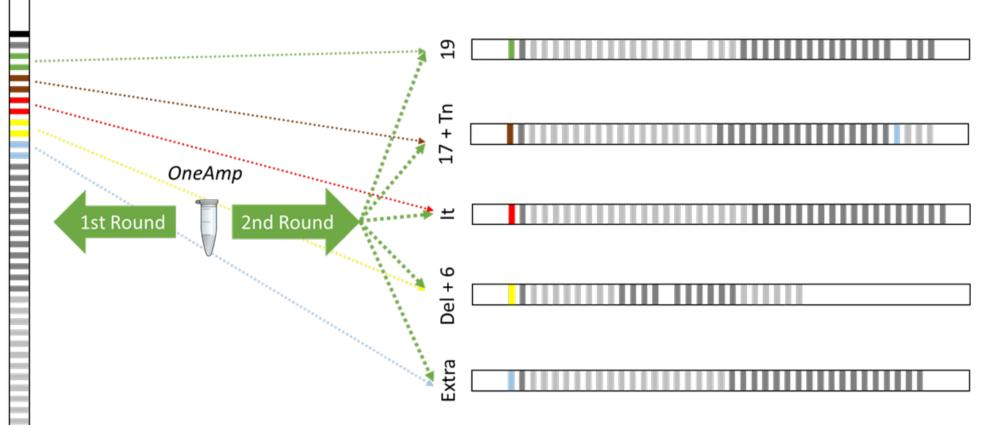
Nearly 2000 cystic fibrosis (CF)-associated mutations have been reported across the cystic fibrosis transmembrane regulator (CFTR) gene, some though with a very low frequency in the general population, which makes the detection of cystic fibrosis complex. Efficient and accurate population screening for cystic fibrosis requires an assay that can simultaneously detect multiple mutant and wild-type sequences of the CFTR gene. Contrary to cumbersome and more expensive sequencing-based approaches, reverse-hybridization assays, such as line probe assays (LiPA), are straightforward and easy to perform, not requiring expensive instrumentation. The LiPA assay is particularly advantageous since it is fast and simple to perform. Moreover, this assay is amenable to automation (Auto-LiPA, Fujirebio Europe, Gent, Belgium or TENDIGO, Fujirebio Europe, Gent, Belgium) and thus particularly suitable for clinical settings where multiple samples can be processed simultaneously. The LiPA assays are limited in the number of oligonucleotides that can be immobilized on a carrier and hence on the mutations that can simultaneously be analyzed. To ensure sufficient coverage of the CFTR mutations, in line with the newest guidelines and regulations, multiple LiPA assays (#5) need to be performed to complete the genetic analysis, which is timeconsuming, requires more reagents, resulting in a higher cost.

As result, there is a need for efficient and simple methods that allow the simultaneous analysis of multiple CFTR mutations. More particularly, an improvement of the current reverse-hybridizationbased approach, by increasing the number of *CFTR* mutations that can be analyzed without increasing the number of assays to be performed.

Methods

The INNO-LiPA CFTRiage is the solution to the above-mentioned problems. The INNO-LiPA CFTRiage is used for the simultaneous analysis of 88 CFTR mutations based on reverse-hybridization. To do so, an amplification product of the CFTR gene is hybridized with pools of oligonucleotide probes immobilized on the INNO-LiPA CFTR age strip. Only when necessary, a second hybridization reaction on the relevant INNO-LiPA CFTR strip follows. In this case, the same amplification product of the INNO-LiPA CFTR iage can be reused to test the individual oligonucleotides probes that are comprised in the positive pool(s) from the INNO-LiPA CFTRiage strip. Thus, the positive pool(s) from the INNO-LiPA CFTRiage indicate(s) which reverse-hybridization assay(s) with individual oligonucleotide probes need(s) to be performed in the second hybridization reaction to complete the genetic analysis of CFTR mutations (Figure 1). Advantageously, this methodology allows to reduce the number of INNO-LiPA CFTR assays with individual oligonucleotide probes that need to be performed to complete the genetic analysis to a maximum of 2 additional strips.








Figure 1: CFTRiage test approach: The (possibly) positive pools in the first hybridization (INNO-LiPA CFTRiage) indicate which reverse-hybridization assays with individual oligonucleotide probes need to be performed in the second hybridization reaction to complete the genetic analysis of CFTR mutations.

To further reduce the number of INNO-LiPA CFTR assays, the INNO-LiPA CFTR a and corresponding wild type probes of the most frequent CFTR mutations (Table 1). By this, the complete analysis of 88 mutations can be achieved in more than 90 to 95% of the samples after this first hybridization assay.

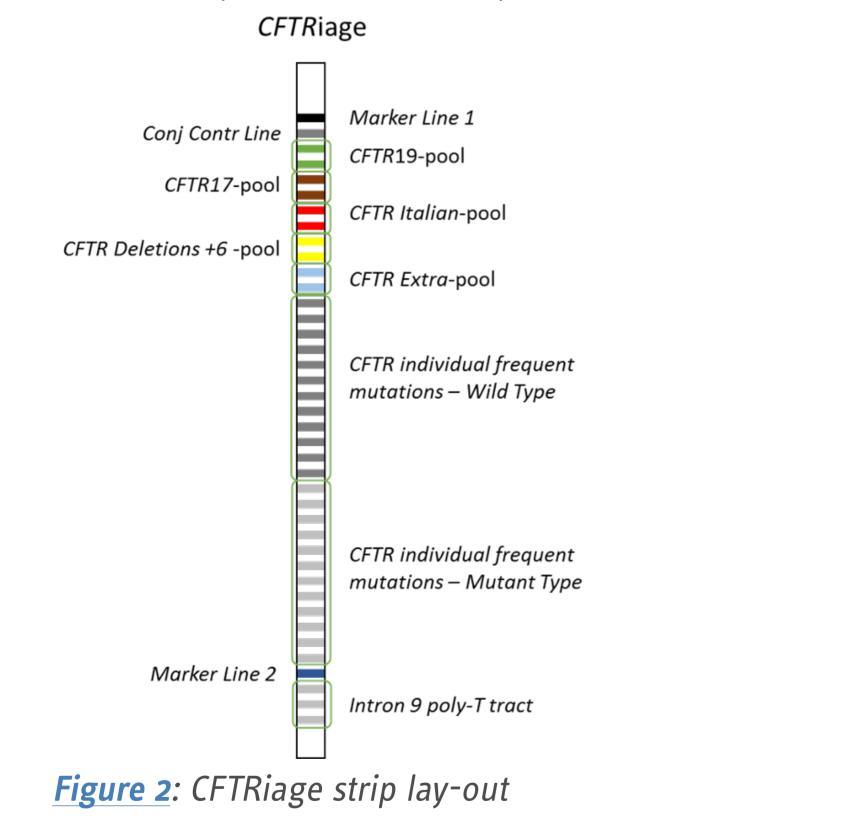


Table 1: List of the individual mutation lines on the CFTRiage strip with the respective allele frequency according to the CFTR2 variants list (March 2019)

CFTR mutation	Frequency
F508del	69,74%
G542X	2,54%
G551D	2,10%
R117H	1,31%
N1303K	1,58%
W1282X	1,22%
621+1G->T	0,93%
1717-1G->A	0,86%
2789+5G->A	0,72%
A4455E	0,35%
<i>CFTR</i> dele2,3 (21kb)	0,29%
L927P	0,02%

RESULTS

The INNO-LiPA CFTR portfolio exists of 5 different typing kits each designed for a particular set of individual CFTR mutations (INNO-LiPA CFTR 19 (#18); INNO-LiPA CFTR 17+Tn Update (#17+Tn); INNO-LiPA CFTR Italian Regional (#21); INNO-LiPA CFTR Deletions+6 (#14); INNO-LiPA CFTR Extra (#18)). To check for all these mutations, 5 amplification and hybridization assays have to be performed. Knowing that the goal for CFTR testing is to find 2 compounds heterozygous CFTR mutations in affected patients, the introduction of the INNO-LiPA CFTR testing is to find 2 complete mutation analysis to maximum 3 hybridization assays using 1 amplification. Because the most frequent mutations are also present on this INNO-LiPA CFTRiage strip this number of hybridization assays will be reduced to only 1 in 90 to 95% of the cases.

CONCLUSION

The INNO-LiPA CFTRiage is a simple method that allows the simultaneous analysis of multiple CFTR mutations in one run despite the availability of limited probe positions and this by pooling relevant mutation sequences on one probe location on the INNO-LiPA CFTRiage strip. Thanks to this together with the availability of the most frequent CFTR mutations as individual lines on the INNO-LiPA CFTR iage strip the CFTR analysis of 88 CFTR mutations can be reduced from 5 assays to 1 assay (in 90% to 95% of the cases) and with a maximum of 3 hybridization assays to obtain the same result.